INTERIM REPORT JANUARY-SEPTEMBER 2022

THIRD QUARTER, JULY-SEPTEMBER 2022

- Net sales amounted to MSEK 0.0 (0.0)
- Operating loss (EBIT) amounted to MSEK -4.5 (-4.0)
- Net loss amounted to MSEK -4.5 (-4.0)
- Net cash flow amounted to MSEK -7.4 (+20.1)
- EPS before and after dilution amounted to SEK -0.17 (-0.20)

JANUARY-SEPTEMBER 2022

- Net sales amounted to MSEK 0.0 (0.1)
- Operating loss (EBIT) amounted to MSEK -20.5 (-11.5)
- Net loss amounted to MSEK -20.5 (-13.3)
- Net cash flow amounted to MSEK -9.1 (+23.4)
- EPS before and after dilution amounted to SEK -0.90 (-1.00)

"I am confident that Emplicure will continue to progress its innovations toward improved treatment of pain and as an alternative to smoking"

FINANCIAL OVERVIEW

	Jul-Sep		Jan-Jun	
Amounts in MSEK	2022	2021	2022	2021
Net sales	-	0.0	-	0.1
Operating loss	-4.5	-4.0	-20.5	-11.5
Profit/Loss for the period	-4.5	-4.0	-20.5	-13.3
Net cashflow	-7.4	20.1	-9.1	23.4
Equity ratio	81%	93%	81%	93%
Total assets	15.9	28.6	15.9	28.6
Cash and cash equivalents	13.0	26.7	13.0	26.7
EPs before and after dilution, SEK	-0.17	-0.20	-0.90	-1.00



COMMENTS BY THE CEO

This is my first quarterly report as chief executive officer of Emplicure, and I am excited to have joined the executive team at our company just as we're poised for the next stage of our development.

Typically, these comments from the CEO sum up what happened in the latest quarter and I will spend some time on these critical milestones lower down in this text. However, I couldn't miss this opportunity to first step back and take a broader look at how Emplicure fits into a bigger picture. In addition, I would like to lay out my vision for how we will succeed in the coming years and the impact our company will have on people.

Emplicure is a development company that is committed to improving the lives of patients and consumers through proprietary bioceramic technology. We are proud to have both a pharmaceutical and a consumer-products unit that leverage the same underlying technology. This allows us to provide innovative products to patients and consumers alike.

But Emplicure is much more than a vehicle to introducing innovation in two separate, globally-significant industries. The costs to society resulting from abuse connected with prescription opioids are staggering. And in the nicotine pouch market, future growth is driven by harm reduction and by people who want to quit smoking.

I believe we have a real opportunity to contribute to solutions to these monumental societal challenges. We are developing an improved, safe and abuse-deterrent treatment for pain. In nicotine, our product can be an alternative to smoking, because it is both tiny and flavorful. That's why it's so gratifying that we took several important steps in the latest quarter to advance the company into this new phase of product development and commercialization.

In September, our Board of Directors decided that a holding-company structure with operational subsidiaries was the best way to increase visibility and reinforce our ability to concentrate on business and product development across multiple product areas. As I write these lines, we're focused on advancing products in nicotine and pain management. But there are numerous other promising product areas we intend to pursue in the coming years.

To fulfill these ambitions, we agreed to take up a loan of 9.0 MSEK earlier this month with a consortium to strengthen Emplicure's short-term working



capital and to meet our going-concern requirement for the next year.

Now, to the developments of the quarter: In a milestone for Emplicure, authorities in the U.K. approved our application to conduct a clinical pharmacokinetic study of **Empli03**, a drug candidate for chronic pain. **Empli03** is a tablet containing the opioid buprenorphine that is placed under the upper lip to achieve stable pain relief using a controlled release. The risk of serious side effects is low because buprenorphine is broken down and inactivated in the upper part of the intestine. **Empli03** also has a tamper-resistant formulation.

After the close of the quarter, we completed dosing in the study, where 12 healthy subjects were given a single dose of **Empli03** and blood samples were collected for analysis of buprenorphine. The study will document the pharmacokinetic properties of **Empli03** in humans and provide valuable information for the next step in development. We look forward to presenting the results in the beginning of 2023.

During the quarter, we also continued to advance **freee**[®], which represents a new generation of nicotine products in the rapidly growing worldwide market for nicotine pouches, concentrating our efforts on formulation and preparation for production scaling.

To sum up. I am confident that Emplicure will continue to progress its innovations toward improved treatment of pain and as an alternative to smoking. With your support, we will continue to use our technology to make groundbreaking products that will improve the lives of patients and consumers. Thank you.

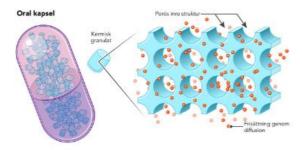
> Håkan Engqvist CEO

Emplicure

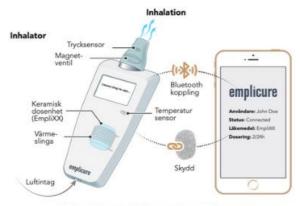
Emplicure is an innovative company that combines pharmaceutical development and materials science. We develop products and new areas of use by combining active and approved substances with our patented bioceramic platforms. The fact that the substances are already approved leads to shorter development time, more efficient projects with reduced risk, and means that time to registration is significantly shorter than for traditional pharmaceutical projects. Together with partners, we intend to significantly improve pain treatment for millions of patients and help millions of smokers switch to oral nicotine pouches.

We have three different bioceramic platforms to administer drugs on: Emplior for tablets, Empliderm for transdermal drug delivery, and Emplihale for inhalation of active substances. Combining different substances with our bioceramic platforms offers virtually endless possibilities to create products with tailored properties for specific applications.

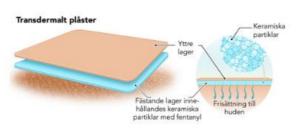
Our first product candidate, **Empli03**, is for the treatment of chronic pain and is being investigated in a clinical pharmacokinetic study. This the first time we are evaluating the technology platform in a clinical study. **Empli03** is a pain medicine in the form of an oral, buccal tablet, with properties that counteract abuse of the medicine through manipulation of the tablets. The product is being developed in the Emplior platform.







Administration genom inhalation - Emplihale



Transdermal administration - Empliderm

Amplicon

Amplicon AB develops new and innovative products for the consumer market. The products will mainly be based on the same bioceramic platforms that Emplicure uses. The lessons learned from ongoing projects will open up opportunities and shorten the development time for new products, with clear benefits for the consumer. During 2022, Amplicon's first products target the large and fast-growing for nicotine pouches as alternatives to smoking.



For Amp01, our nicotine product for oral use, discussions in different phases

are ongoing with potential licensees and partners. In parallel, Amplicon is developing **Amp01** toward a ready product to be tested in select markets. We are conducting the development and profiling inhouse as well as with external experts. The work with the development of a launch-ready product creates higher commercial value and provides a clearer expectation profile for a potential partner. Amplicon has registered the trademark **freee**® within EU for the company's nicotine pouches.

Financial information

Change in accounting practice

Up and until Q2 2022, the group has not capitalized any development or project costs. From Q3 2022, the group will capitalize costs related to the development of **Amp01**, our product with nicotine for oral use, because management assesses that the development progress has now reached the appropriate level for capitalization. The capitalized costs consist of costs for patents, personnel and other costs, for e.g., external consultants and partners, directly associated with the development of the product.

Net sales and result

The Group total revenues during the third quarter amounted to KSEK 1,266 (KSEK 4), of which activated costs KSEK 1,266 (KSEK 0). The operating loss for the third quarter amounted to KSEK -4,479 (KSEK -4,049), while the result during January-September amounted to KSEK -20,480 (KSEK -11,548). The increase is predominantly related to the Empli03 study and the Amp01 product development, which is according to plan, where external CRO costs, other external consultants, production of investigational medicinal product and personnel are the main costs.

Cashflow and investments

Cash flow from operating activities for the third quarter amounted to KSEK -6,040 (KSEK -5,907), including a change in the working capital of KSEK -1,720 (KSEK -1,875) and activated work for own account of KSEK +1,266 (KSEK 0). For the January-September period, the corresponding cash flow amounted to KSEK -19,178 (KSEK -25,621).

Cash flow from investment activities in Q3 amounted to KSEK -1,329 (KSEK -67). The corresponding number for January-September was KSEK -1,563 (KSEK -109). The increase is explained by the activated work for own account related to Amp01, of which patents KSEK -371 and other development costs of KSEK -895.

Cash flow from financing activities amounted to KSEK 0 (KSEK +26,114) in the third quarter, where last year's number is explained by the new issue in conjunction with the listing in June 2021.

Cash position

The Group's cash and cash equivalents amounted by 30 September 2022 to KSEK 12,968 (KSEK 26,705), compared to KSEK 22,059 by 31 December 2021.

By the subscription of shares in the TO1 in May 2022, the company received a net MSEK 11.6. After the period, the Group has obtained a loan of MSEK 9.0, with a unilateral right for the group to convert to shares by 31 March 2023 at the latest in order to strengthen the group's working capital. It is the opinion of the Board that the Group thereby has sufficient financing to run the operation during the coming 12 months period according to plan.

The Group's business model includes out-licensing and/or entering partnerships around the Group's products, where milestone and royalty payments based on future product sales can make up revenues for the Group.

Warrants

The company has active option programs for key employees and the Board of Directors, see Note 1.

Risks

Management and the Board continuously evaluate risks and uncertainties related to the business. Please refer to the Company's Annual Reports for an account of the risks associated with the company's operations. You will find these on the company's website, www.emplicure.com, under the investor relations/financial reports tab.

Significant events

Events during the reporting period

- In September, the U.K. authorities approved Emplicure's application to conduct a clinical pharmacokinetic study of **Empli03**, a drug candidate for severe pain
- In September, the board member and co-founder Håkan Engqvist was appointed CEO
- In September, it was decided to implement a holding company structure with operational subsidiaries

Events after the reporting period

- In October, the company announced the change of Certified Adviser to Erik Penser Bank
- In October, it was also announced that the dosing in the first Phase I pharmacokinetic study for **Empli03** was completed
- In November, the Group obtained a loan of MSEK 9.0 to strengthen the working capital shortterm

The share

Listing

The Emplicure share was listed at Nasdaq First North Growth Market on June 24, 2021. The instrument name is EMPLI and the ISIN-code is SE0015812391. One (1) share represents one (1) vote.

Number of shares

The number of shares amounted to 26,460,512 at the end of the period (20,558,000 LY). In June 2022, 5,902,512 new shares were subscribed in the second step of the unit issue in conjunction with the listing in June 2021. The average number of shares in the third quarter amounted to 26,460,512, while corresponding number for January-September was 23,411,962, and 15,916,242 for the full year 2021.

Shareholders

The total number of shareholders amounted to approx. 530 by the end of September 2022. The three founders, Thomas Lundqvist, Susanne Bredenberg and Håkan Engqvist (via Aduro Material AB) together control 33.3% of the shares. The ten largest shareholders own 66.2% of the shares.

Shareholders 2022-09-30	Number of shares	Share
Tomas Lundqvist	4,617,324	17.4%
Susanne Bredenberg	2,102,000	7.9%
Aduro Material AB*	2,084,710	7.9%
Monesi Förvaltning	1,955,216	7.4%
Peyman Pournouri	1,851,075	7.0%
Johan Wieslander AB	1,620,000	6.1%
Hadi Ghafori	937,587	3.5%
Deseven Capital	831,324	3.1%
Olle Olsson Holding	783,000	3.0%
Nordnet pensionsförsäkring	723,312	2.7%
10 Largest shareholders, total	17,505,548	66.2%
Other shareholders	8,954,964	33.8%
Total	26,460,512	100.0%

* Aduro Material AB is controlled by Håkan Engqvist

Consolidated income statement

	Jul	Jul-Sep		Jan-Sep		
Amounts in KSEK	2022	2021	2022	2021	2021	
Operating income						
Net sales	-	4	-	80	80	
Activated work for own account	1,266	-	1,266	-	-	
Other operating income	0	0	33	-39	6	
Total income	0	4	33	41	86	
Operating expenses						
Raw materials and consumables	-1,698	-	-7,908	-732	-406	
Other external expenses	-1,656	-1,297	-7,155	-4,739	-10,685	
Personnel costs	-2,357	-2,748	-6,540	-6,090	-5,633	
Depreciation and impairments on fixed assets	-17	-5	-50	-7	-12	
Other operating expenses	-16	-3	-125	-20	-23	
Total operating expenses	-5,745	-4,054	-21,778	-11,589	-16,760	
Operating loss (EBIT)	-4,479	-4,049	-20,480	-11,548	-16,673	
Financial items						
Financial income	-	-	-	-	21	
Financial expenses	-2	-	-2	-1,763	-1,763	
Net financial items	-2	-	-2	-1,763	-1,742	
Profit/loss after financial items	-4,481	-4,049	-20,482	-13,310	-18,415	
Profit/loss before tax	-4,481	-4,049	-20,482	-13,310	-18,415	
Tax	-	-	-	-	-	
Profit/Loss for the period	-4,481	-4,049	-20,482	-13,310	-18,415	
Average number of shares	26,460,512	20,558,000	23,411,962	14,368,989	15,916,242	
Earnings per share before and after dilution	-0.17	-0.20	-0.82	-0.65	-0.90	

Consolidated balance sheet

	30	31 Dec	
Amounts in KSEK	2022	2021	2021
ASSETS			
FIXED ASSETS	4.000		
Intangible fixed assets	1,266	-	-
Tangible fixed assets	344	102	97
Total fixed assets	1,610	102	97
CURRENT ASSETS			
Other receivables	850	1,506	2,275
Prepayments and accrued income	495	278	279
Cash and cash equivalents	12,968	26,705	22,059
Total current assets	14,313	28,489	24,613
TOTAL ASSETS	15,923	28,591	24,710
EQUITY AND LIABILITIES			
EQUITY			
Share capital	1,323	1,028	1,028
Fund for development expenditures	1,266	-	-
Other paid-in capital	55,164	36,844	43,523
Other equity including the result for the period	-44,799	-11,251	-23,051
Total equity	12,953	26,620	21,500
LONG-TERM LIABILITIES			
Convertible bonds	-	-	-
Total long-term liabilities	0	0	0
CURRENT LIABILITIES			
	1 225	407	1 205
Accounts payable	1,335	407	1,305
Deferred taxes Other current liabilities	- 567	10 310	58 223
Accruals and deferred income	1,067	1,244	1,624
Total current liabilities	2,970	1,244	3,210
	2,970	1,971	5,210
TOTAL EQUITY AND LIABILITIES	15,923	28,591	24,710

Change in equity for the group

Amounts in KSEK	Share capital	Fund for devel. exp.	Other paid- in capital	Other equity	Total equity
Amount at the beginning of the period (1 Jan 2022)	1,028	-	43,523	-23,051	21,500
New share issue	295	-	12,041	-	12,336
Costs related to the new share issue	-	-	-686	-	-686
Employee stock option	-	-	286	-	286
Fund for development expenditures	-	1,266	-	-	1,266
Profit for the period	-	-	-	-21,747	-21,747
Amount at the end of the period (30 Sep 2022)	1,323	1,266	55,164	-44,799	12,953
Amount at the beginning of the period (1 Jan 2021)	110	-	2,312	-	2,421
Bonus issue	438	-	-	-	438
New share issue	480	-	37,120	-	37,600
Costs related to the new share issue	-	-	-2,588	-	-2,588
Profit for the period	-	-	-	-11,251	-11,251
Amount at the end of the period (30 Sep 2021)	1,028	-	36,844	-11,251	26,620

Consolidated cash flow analysis

	Jul-Sep		Jan-	Jan-Dec	
Amounts in KSEK	2022	2021	2022	2021	2021
OPERATING ACTIVITIES					
Operating profit	-4,479	-4,049	-20,479	-11,503	-16,673
Adjustments for items not included in cash flow	179	35	335	56	92
Financial net	-2	-	-2	-1,762	-1,742
Tax paid	-18	-18	-54	-63	41
Cash flow from operating activities before changes in working capital	-4,320	-4,032	-20,200	-13,272	-18,283
Increase/decrease other current receivables	666	-337	1,209	-1,386	-2,156
Increase/decrease other current liabilities	-2,386	-1,537	-187	-10,962	-9,827
Cash flow from operating activities	-6,040	-5,907	-19,178	-25,621	-30,266
INVESTING ACTIVITIES					
Acquisition of tangible assets	-63	-67	-297	-109	-109
Capitalized patents, licenses, etc.	-371	-	-371	-	-
Capitalized development costs	-895	-	-895	-	-
Cash flow from investing activities	-1,329	-67	-1,563	-109	-109
FINANCING ACTIVITIES					
New share issue	-	28,540	12,336	39,840	39,840
Transaction costs	-	-2,588	-686	-2,588	-2,588
Paid warrants	-	162	-	162	162
Convertible bonds	-	-	-	11,750	11,750
Cash flow from financing activities	-	26,114	11,650	49,164	49,164
Cash flow for the period	-7,369	20,140	-9,090	23,435	18,789
Cash and cash equiv. at the beginning of the period	20,337	6,564	22,059	3,270	3,270
Cash and cash equiv. at the end of the period	12,968	26,705	12,969	26,705	22,059

Income statement, parent company

Emplicure AB (parent company)	Jul	-Sep	Jan-	Jan-Dec	
Amounts in KSEK	2022	2021	2022	2021	2021
Operating income					
Net sales	943	4	1,845	80	486
Other operating income	0	0	34	5	6
Total income	944	4	1,878	86	492
Operating expenses					
Raw materials and consumables	-1,520	-387	-7,190	-987	-406
Other external expenses	-1,456	-692	-6,003	-4,041	-9,885
Personnel costs	-2,185	-2,627	-6,246	-5,970	-5,437
Depreciation and impairments on fixed assets	-17	-5	-50	-7	-12
Other operating expenses	-16	-3	-123	-20	-23
Operating loss (EBIT)	-4,250	-3,711	-17,734	-10,939	-15,272
Financial items					
Result from participations in subsidiary	-1,879	-610	-3,916	-610	-910
Financial income	-	-	-	-	21
Financial expenses	-2	-	-2	-1,763	-1,763
Net financial items	-1,881	-610	-3,918	-2,373	-2,652
Profit/loss after financial items	-6,131	-4,321	-21,652	-13,312	-17,924
Provided group contributions	-	-	-	-	-1,390
Profit/loss before tax	-6,131	-4,321	-21,652	-13,312	-19,314
Тах	-	-	-	-	-
Profit/Loss for the period	-6,131	-4,321	-21,652	-13,312	-19,314

Balance sheet, parent company

Emplicure AB (parent company)	30	Sep	31 Dec
Amounts in KSEK	2022	2021	2021
FIXED ASSETS			
Tangible fixed assets	344	102	97
Shares in affiliated undertakings	25	25	25
Total fixed assets	369	127	122
CURRENT ASSETS			
Other receivables	367	1,370	1,966
Prepayments and accrued income	449	266	251
Cash and cash equivalents	12,187	26,634	22,044
Total current assets	13,003	28,270	24,260
			- /
TOTAL ASSETS	13,373	28,397	24,382
EQUITY			
Restricted capital			
Share capital	1,323	1,028	1,028
Total restricted capital	1,323	1,028	1,028
Shareholders surplus			
Share premium account	54,636	36,772	43,282
Surplus brought forward	-23,422	2,085	-4,394
Other equity including profit for the period	-21,652	-13,312	-19,314
Total shareholders surplus	9,562	25,545	19,574
Total equity	10,885	26,573	20,602
LONG-TERM LIABILITIES			
Convertible bonds			
Total long-term liabilities	0	0	0
Total long-term habilities	0	0	0
CURRENT LIABILITIES			
Accounts payable	1,260	381	1,253
Amounts owed to affiliated undertakings	· -	-	883
Deferred taxes	-	-	58
Other current liabilities	400	220	223
Accruals and deferred income	828	1,223	1,363
Total current liabilities	2,488	1,824	3,780
	_,	.,	-,
TOTAL EQUITY AND LIABILITIES	13,373	28,397	24,382

Cash flow analysis, parent company

Emplicure AB (parent company)	Jul	Jul-Sep		Jan-Sep		
Amounts in KSEK	2022	2021	2022	2021	2021	
OPERATING ACTIVITIES						
Operating profit	-4,250	-3,711	-17,734	-10,939	-15,272	
Adjustments for items not included in cash flow	179	35	335	57	92	
Net financial items	-2	-	-2	-1,762	-1,742	
Tax paid	-18	-18	-54	-63	41	
Cash flow from operating activities before changes in working capital	-4,091	-3,694	-17,455	-12,707	-16,881	
Increase/decrease other current receivables	311	-288	1,963	-1,238	-1,818	
Increase/decrease other current liabilities	-1,914	-1,626	-1,801	-11,111	-9,257	
Cash flow from operating activities	-5,694	-5,608	-17,293	-25,056	-27,956	
INVESTING ACTIVITIES						
Acquisition of tangible assets	-63	-67	-297	-109	-109	
Provided group contributions	-1,879	-330	-3,916	-610	-910	
Acquisition of affiliated companies	-	-	-	-	-	
Cash flow from investing activities	-1,942	-397	-4,213	-719	-1,019	
FINANCING ACTIVITIES						
New share issue, gross	-	28,540	12,336	39,840	39,840	
Costs related to the new share issue	-	-2,588	-686	-2,588	-2,588	
Received shareholders contribution	-	162	-	162	-1,228	
Convertible bonds	-	-	-	11,750	11,750	
Cash flow from financing activities	-	26,114	11,650	49,164	47,774	
Cash flow for the period	-7,636	20,109	-9,856	23,389	18,799	
Cash and cash equiv. at the beginning of the period	19,824	6,525	22,044	3,245	3,245	
Cash and cash equiv. at the end of the period	12,188	26,634	12,188	26,634	22,044	

Notes

ACCOUNTING PRINCIPLES

The interim report has been prepared in accordance with the Annual Accounts Act and the Swedish Accounting Standards Board's general advice BFNAR 2012:1 Annual Report and consolidated accounts (K3).

From Q3 2022, the Group capitalize costs related to Amp01. Other than this, the same accounting principles and calculation methods have been used in the interim report as in the most recent annual report.

REVIEW BY AUDITOR

The Group's auditor is Leonard Daun, PWC. This report has not been reviewed by the Group's auditor.

TRANSACTIONS WITH RELATED PARTIES

Companies related to the CFO and several members of the board have during the period had agreements on consulting services with the company. Transactions with related parties are on market terms.

CONSOLIDATED STATEMENTS

As of the fourth quarter 2021, since the affiliated company Amplicon has started its business, consolidated accounts are prepared and reported.

INFORMATION ON CERTAIN ITEMS

Note 1 Disclosure of share capital and warrants

	No. of shares	Quota <u>per share</u>
Number/value at the beginning of the year	20,558,000	0.05
New shares issue by the use of warrants	5,912,512	0.05
Number/value at the end of the period	26,460,512	0.05

Program	Number of warrants acquired at the beginning of the period	warrants acquired	Number of warrants exersised during the period	warrants at the end	Terms	Subscription price (SEK)
2019/2022	325 000	0	0	325 000	One w arrant entitles to subscribe for 1 share	15,00
Subscription period 1	I July 2022 until	31 Decembe	r 2022.			
2021/2024	363 249	0	0	363 249	One w arrant entitles to subscribe for 1 share	9,58
Subscription period 6	6 April 2024 unti	l 6 July 2024				
TO1 (issued as a part of the units issued in connection with the company's listing on Nasdaq First North)	9 600 000	0	5 902 512	0	One w arrant entitles to subscribe for 1 share	A total of 5,902,512, of potentially 9,600,000, shares w ere subscribed at SEK 2.09.

EMPLOYEE SHARE OPTION

Program	Number of warrants acquired at the beginning of the period	warrants acquired	warrants exersised	Number of warrants at the end of the period	Terms	Subscription price (SEK)
2021/2024 (non- qualified)	108 975	0	0	108 975	either (i) acquire a ne subscription prize of compensation corres the market value of th	option entitles tha participant to w share in the company at a SEK 9.58, or (ii) receive a cash ponding to the difference betw een the com-pany's share at the time of bscrip-tion price of SEK 9.58

The employee share options may be exercised no earlier than 3 years and no later than 3 years and 3 months after the participant has signed the program

Warrants of series 2021/2025* have been issued to secure the company's delivery of shares. These are not reported in the table above regarding warrants.

2021/2025	503 790*	0	0	503 790	Each employee share option	9,58
(qualified)					gives the right to acquire on	
					new share in the company	

The employee share options may be exercised no earlier than 3 years and no later than 3 years and 3 months after the participant has signed the program

Warrants of series 2021/2025* have been issued to secure the company's delivery of shares. These are not reported in the table above regarding warrants.

*The remaining 101.624 qualified employee share options expired 31 December 2021, hence the total program amounted to 503.790 employee share options.

2022/2025	0**	614 740 0	614 740 Ea	ach employee share option	8,00
(qualified)			gi	ives the right to acquire on	
			ne	ew share in the company	

The employee share options may be exercised no earlier than 3 years and no later than 3 years and 3 months after the participant has signed the program

Warrants of series 2022/2025* have been issued to secure the company's delivery of shares. These are not reported in the table above regarding warrants.

**At the AGM in April 2022 it was decided to issue 614,740 qualified employee share options to certain board members in the company

and in Amplicon. Non of these had been acquired by 2022-06-30, nor by 2022-09-30.

2022/2025	0***	0	0	0	Each employee share option	8,00
(qualified)					gives the right to acquire on	
					new share in the company	

The employee share options may be exercised no earlier than 3 years and no later than 3 years and 3 months after the participant Warrants of series 2022/2025* have been issued to secure the company's delivery of shares. These are not reported in the table above regarding warrants.

***At the AGM in April 2022 it was decided to issue 411,160 qualified employee share options to the management and employees in Emplicure. Non of these had been acquired by 2022-06-30

Note 2 Definition of Key ratios

Earnings per share:	Net results divided by the average number of shares
Equity ratio:	Adjusted equity as a percentage of total assets
Net cash flow:	Change in cash and cash equivalents excluding FX effects



The Board of Directors and the President & CEO hereby affirm that the Year End Report constitutes a faithful representation of the company's and the Group's operations, position and profit/loss, and that it describes the significant risks and uncertainty factors faced by the company and the companies that make up the Group.

Uppsala 17 November 2022

Gisela Sitbon Chairman of the board Ingemar Kihlström Board member

Gunilla Ekström Board member Johan Wieslander Board member

Håkan Engqvist CEO

Additional information

Contact

Håkan Engqvist, CEO hakan.engqvist@emplicure.com

Erik Magnusson, CFO erik.magnusson@emplicure.com

Certified adviser Erik Penser Bank AB

Financial calendar 2	2022/23
----------------------	---------

Q4 2022	
AGM 2022	

23 Feb '23 11 May '23